

LGA Research Report - Headline Report for North Norfolk District Council



Written by LGA Research from Local Government Association

LG Inform

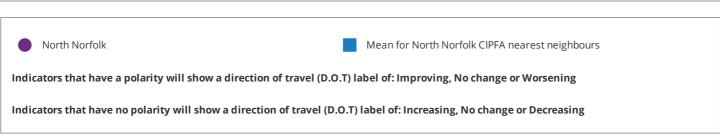
Below is a list of comparable value for money and performance data for services within the main funding streams for councils. Authorities may wish to change the metrics contained in this report or the comparator group to suit their own needs. The metrics are taken from various published national data collections; source information for each metric is listed under the detailed view. Authorities may wish to investigate the data sources further to locate other data in which they have a particular interest.

The metrics fall into the following broad funding areas: <u>Central Services</u>, <u>Education</u>, <u>Children</u>, <u>Adult</u>, <u>Housing</u>, <u>Highways and Transport</u>, <u>Planning and Development</u>, <u>Environmental and Regulatory</u>, <u>Cultural and Related</u> and <u>Public Health</u>

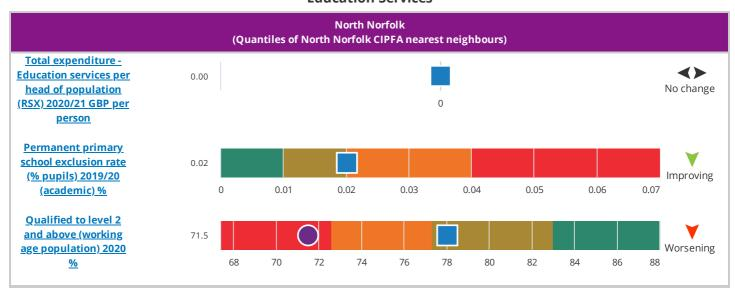
This report is presented in a series of dashboards, if you would like to view this report in a bar chart format please click this link: <u>Headline report (Bar Charts)</u>.

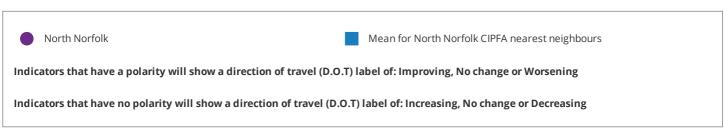
Central Services



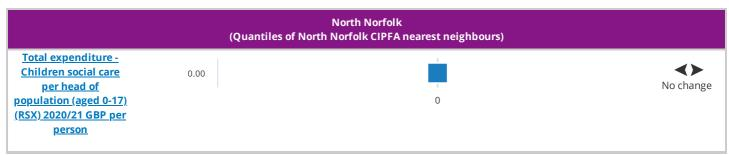


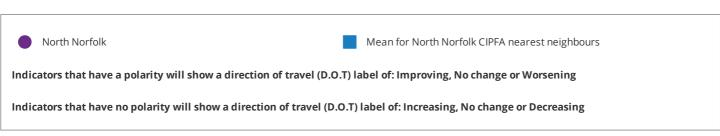
Education Services



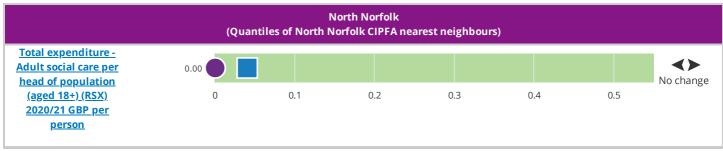


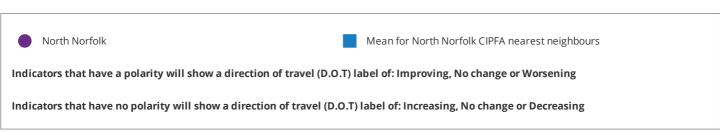
Children's Services



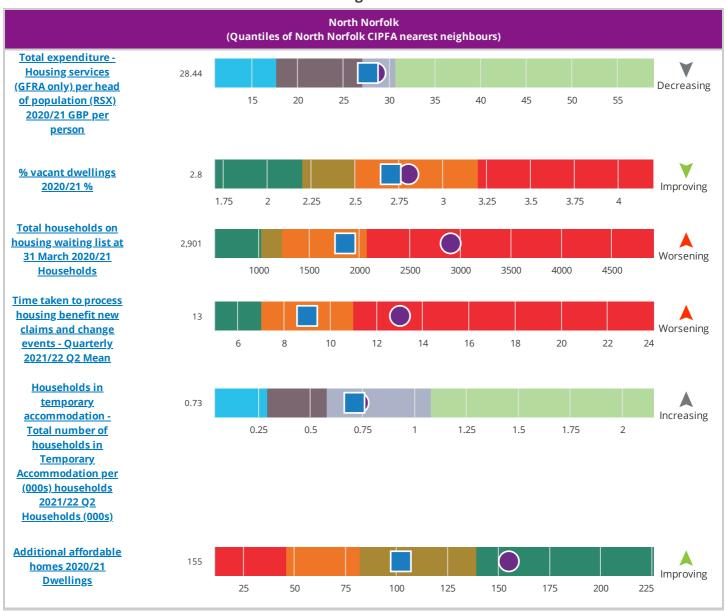


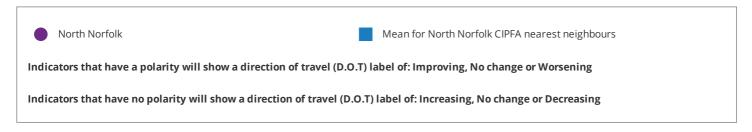
Adult Services



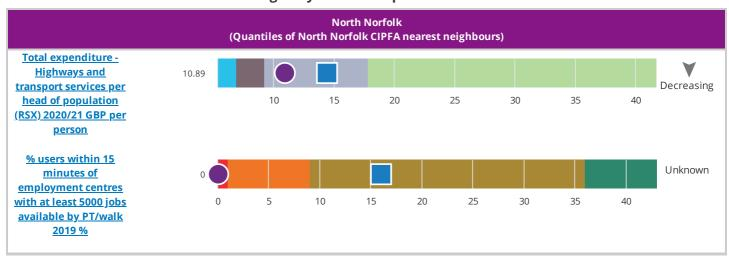


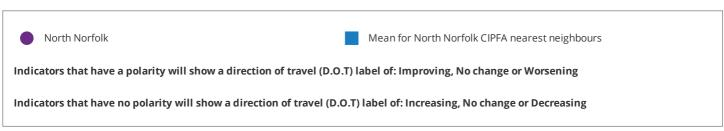
Housing Services





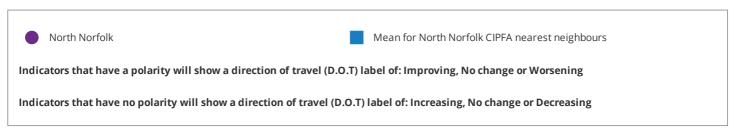
Highways and Transport Services



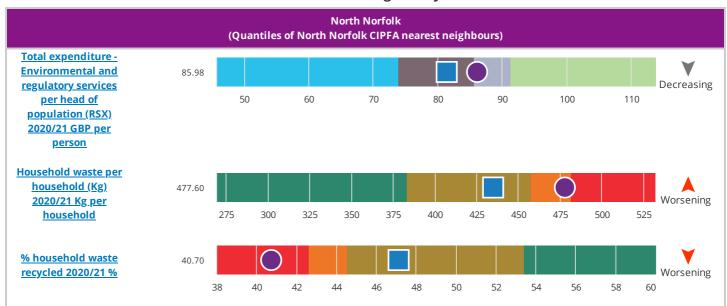


Planning and Development Services



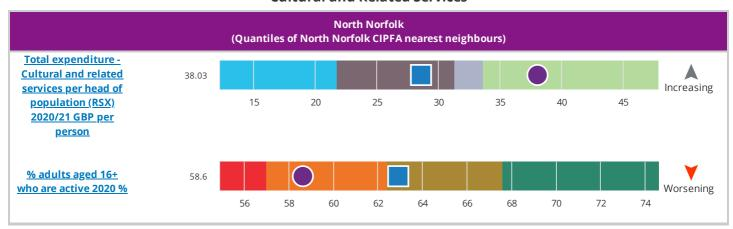


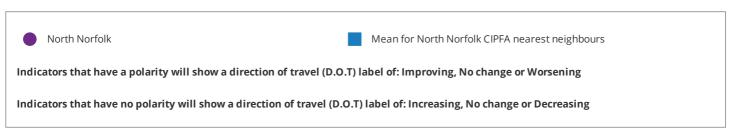
Environmental and Regulatory Services



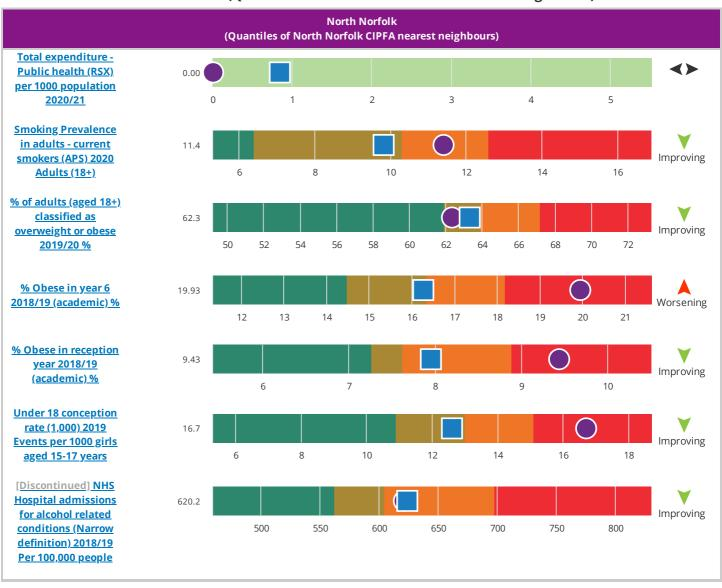


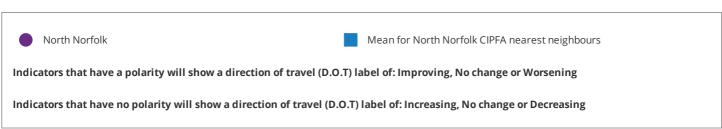
Cultural and Related Services





Public Health North Norfolk (Quantiles of North Norfolk CIPFA nearest neighbours)





References

This report was generated using data from:

- CIPFA Statistical Information Services Public Library Statistic
- Calculated by LGI Calculated metric types
- Department for Education Characteristics of Children in Need in England
- Department for Education Children Looked After by Local Authorities in England (including adoption and care leavers)
- Department for Education GCSEs (key stage 4)
- Department for Education NEET and participation
- Department for Education Permanent and Fixed Period Exclusions from Schools in England
- · Department for Environment, Food and Rural Affairs Local authority collected waste management
- <u>Department for Transport Journey time statistics</u>
- <u>Department for Transport Road conditions statistics</u>
- Department for Work and Pensions Housing Benefit: statistics on speed of processing (SoP)
- Ministry of Housing, Communities & Local Government Council tax collection rates
- Ministry of Housing, Communities & Local Government Development Control statistics
- Ministry of Housing, Communities & Local Government Live tables 615 Vacant Dwellings by Local Authority District
- · Ministry of Housing, Communities & Local Government Live tables on affordable housing supply
- Ministry of Housing, Communities & Local Government Local Authority Housing Statistics (LAHS)
- Ministry of Housing, Communities & Local Government Revenue Outturn (RSX)
- Ministry of Housing, Communities & Local Government Statutory homelessness live tables
- NHS Digital Measures from the Adult Social Care Outcomes Framework, England
- NHS Digital National Child Measurement Programme: England
- · NHS England Monthly situation Report on Acute and Non-Acute Delayed Transfers of Care by Local Authority
- Nomis Annual Population Survey
- Office for Health Improvement and Disparities (OHID) Local Alcohol Profiles for England
- Office for Health Improvement and Disparities (OHID) Local Tobacco Control Profiles
- Office for Health Improvement and Disparities (OHID) NHS Health Check
- Office for Health Improvement and Disparities (OHID) Public Health Outcomes Framework
- Office for National Statistics Business Demography
- Office for National Statistics Conception Statistics, England and Wales
- Sport England Active Lives Survey